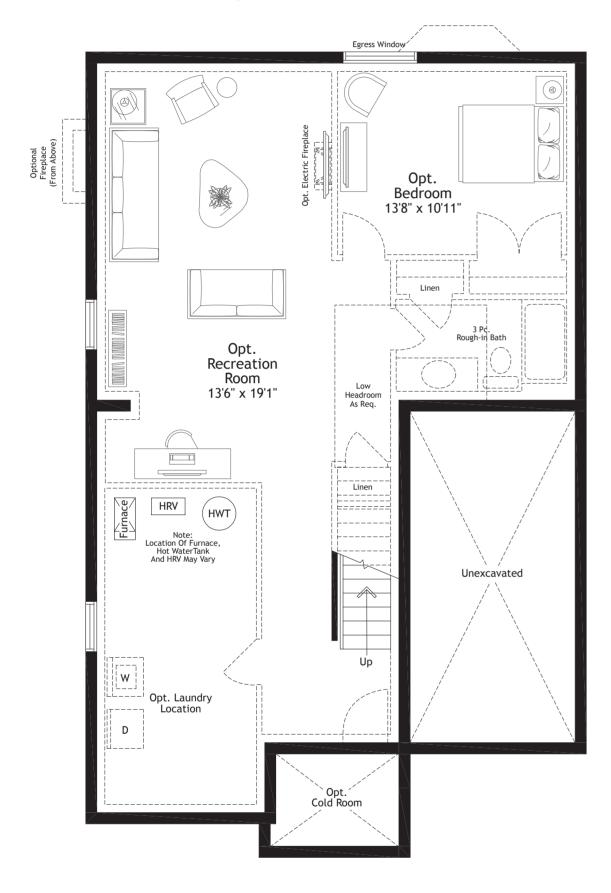


6 Ft. Sliding Door Full Window For Walkout Only For Walkout Only

Opt. 2nd Bath

Walkout Basement Layout



Opt. 7 ft. Bay Window Great Room 13'11" x 20'4" Master Bedroom 13'9" x 10'7" Loft Above (Vaulted Ceiling) W.I.C. - Ensuite Laundry Step | As | Required | Breakfast Bar DW Kitchen 9'11" x 10'3" F Garage 9'9" x 19'8" Up For Opt. Loft Foyer Den/ Bedroom 2 9'6" x 10'11" Covered Porch

Sloped Celling

Raiting

Loft

13'11" x 19'8"

Linen

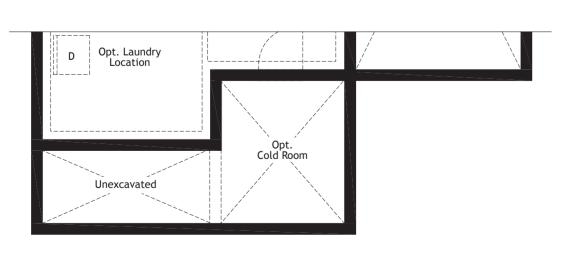
W.I.C.

Pocket Door

Bedroom 3
99" x 10'6"

Opt. Loft Plan

Basement Elev. C & AC



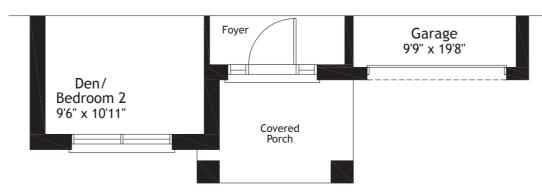
Optional Finished Basement Approx. 630 sq.ft.

A finished basement offers the additional space you need for such lifestyle uses as a recreation/excersize room, storage or an additional bed or bathroom. Optional cold rooms are also available in some models.

Den/ Bedroom 2 9'6" x 10'11"

Main Elev. V

Main Floor Elev. C



Covered Porch

Main Elev. AC

Basement Elev. V